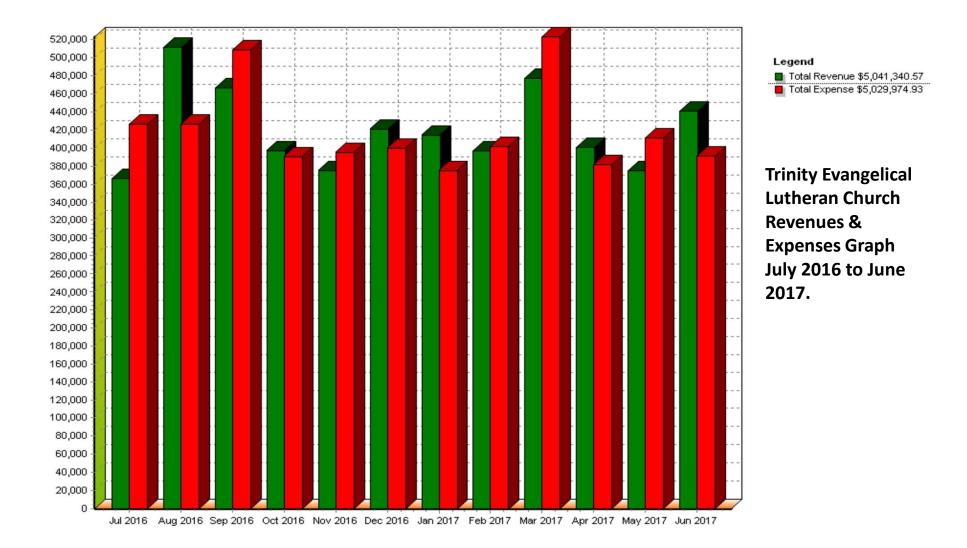
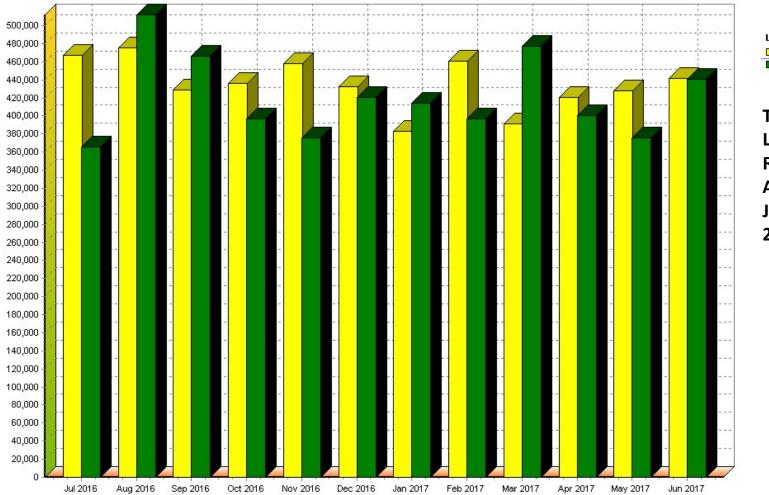
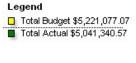
Trinity Evangelical Lutheran Church of Orlando Florida

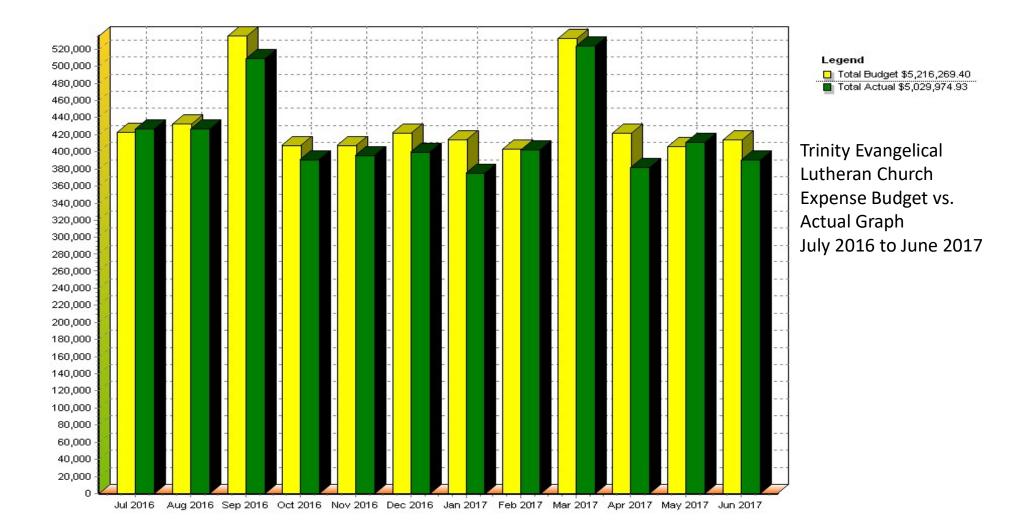
Financial Summary of Operations For the Period July 2016 through June 2017 (Unaudited)







Trinity Evangelical Lutheran Church Revenue Budget vs. Actual Graph July 2016 to June 2017



Budget Activity July 2016 to June 2017

Budget YTD	Church COC	School COC	CDC COC	Total
Income	\$1,506,370	\$702,425	\$3,012,283	\$5,221,077
Expenses	\$1,951,298	\$701,371	\$2,478,692	\$5,131,360
Net Income/ (Loss)	(\$444,928)	\$ 1,054	\$533,591	\$ 89,717

Actual Operating Activity July 2016 to June 2017

Actual YTD	Church COC	School COC	CDC COC	Total
Income	\$1,615,236	\$682,178	\$2,743,927	\$5,041,341
Expenses	\$1,957,647	\$735,614	\$2,362,768	\$5,056,029
Net Income / (Loss)	(\$342,411)	(\$ 53,436)	\$381,159	(\$ 14,688)

Church COC Actual Budget 12 Months July 2016 to June 2017

Church COC	Actual	Budget	Variance
Income	\$1,615,236	\$1,506,370	\$108,866
Expenses	\$1,957,647	\$1,951,298	(\$6,349)
Net Income / (Loss)	(\$ 342,411)	(\$ 444,928)	\$102,517

School COC Actual to Budget 12 Months July 2016 to June 2017

School COC	Actual	Budget	Variance
Income	\$682 <i>,</i> 178	\$702,425	(\$20,247)
Expenses	\$735,614	\$701,371	(\$34,243)
Net Income / (Loss)	(\$ 53,436)	\$ 1,054	(\$54,490)

CDC COC Actual to Budget 12 Months July 2016 to June 2017

CDC COC	Actual	Budget	Variance
Income	\$2,743,927	\$3,012,283	(\$268,356)
Expenses	\$2,362,768	\$2,478,692	\$115,924
Net Income /(Loss)	\$381,159	\$533,591	(\$152,432)